How to log into your 401(k)



Sample of items available online:

Investments

- Account Balance
- Investment Election
- Contributions
- Investment Profile
- Rate of Return

Transactions

- Investment Elections
- Transfer Funds
- Model Loan
- Transaction History

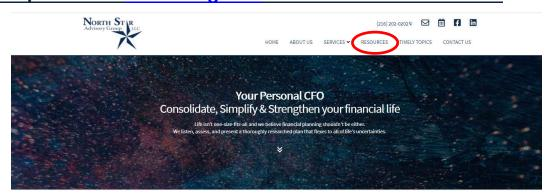
Reports/Forms

- Reports
- Forms

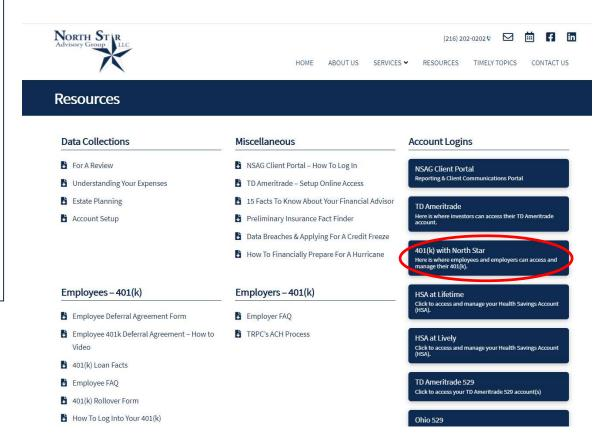
Participant Fee Disclosure

• Participant Fee Disclosure

Step 1 Go to www.nsag.com & click on "Resources"



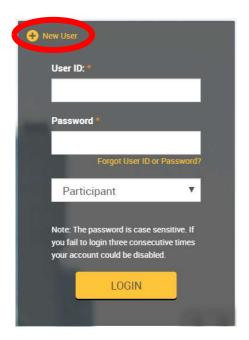
Step 2 Click on "401(k) with North Star"



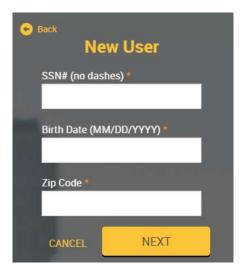
Updated 09/2021 Page **1** of **2**

Step 3 Enter your login information

The first time you log onto your web account, please click on New User:



You will be asked to provide your Social Security Number, Birth Date, and Zip Code for home address:



Please note: When you log in for the first time, you will be required to set a new User ID and Password or PIN. It is very important that you change your User ID and Password to ensure account security.

Please contact us if you have any questions.

Mark Kangas, CFP®

CEO, Investment Advisor Representative